



## LEGEND

- Grand Entrance Paving 1.
- 2. Commercial Tower
- **Entrance** Portal 3.
- 4. Grand Entrance Plaza
- 5. Pergola Feature
- 6. Grass Pavers
- 7. Amphitheater
- 8. Shallow Water Feature
- 9. Lawn
- 10. Deck with Covered Roof
- 11. Plaza with Seating
- 12. Skating Rink
- 13. Children's Play Area
- 14. Synthetic Multipurpose Court
- 15. Cricket Practicing Net
- 16. Jogging Track
- 17. Cycling Track
- 18. Vertical Column with light feature
- 19. Transformer Yard
- 20. Stepped Planting
- 21. Fragrance Plantation
- 22. Flower Plantation
- 23. Swimming Pool
- 24. Kids' Pool

Master Plan

Isometric Plans

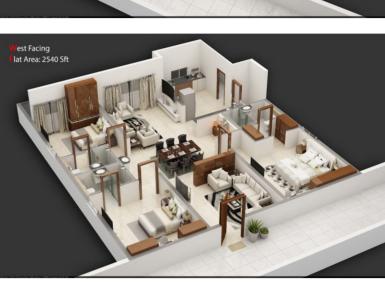
Clubhouse Plan

**Typical Floor Plan** 



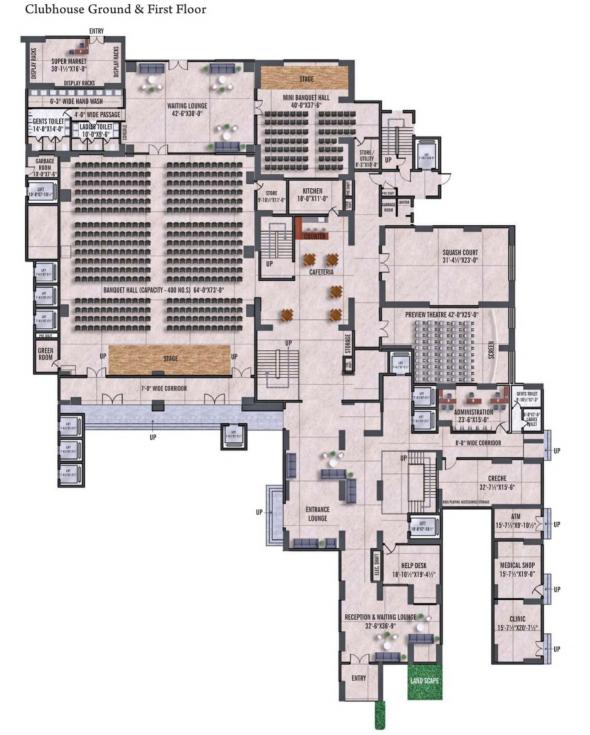
ast Facing lat Area: 2040 Sft







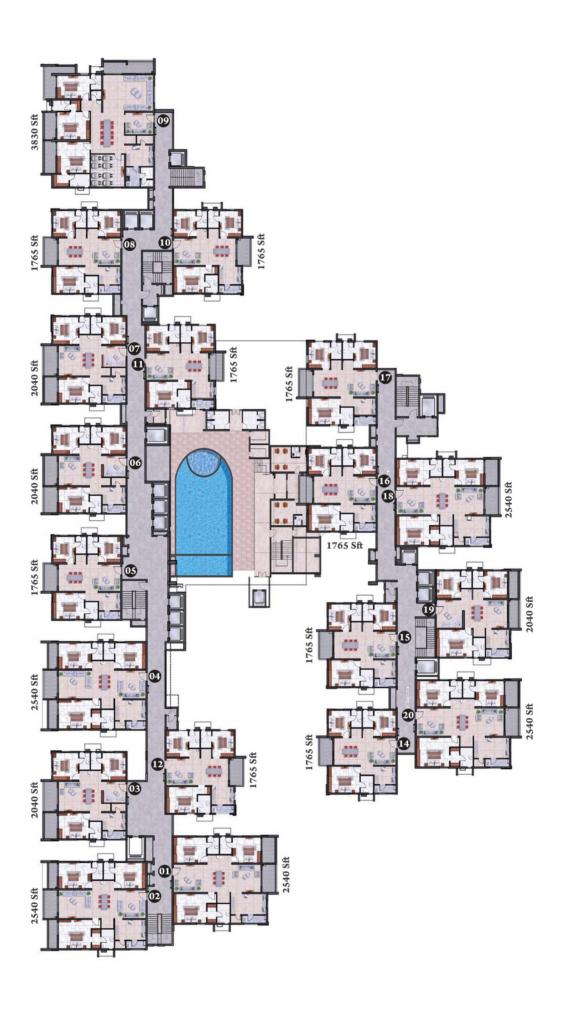
Master PlanIsometric PlansClubhouse PlanTypical Floor Plan





Clubhouse Third Floor FEMALE MALE CUT-OUT W.C LIFT 10'-0"X7'-10½" FEMALE DECK MALE GENTS SPA 31'-6"X12'-3" 101L07 5-9"X5-0" KIDS' POOL RECEPTION & WAITING LOUNGE 20'-101/2"X12'-71/2 un 7-6/17-21/ LADIES SPA 31'-6"X12'-3" un 4017417 IDATI -.. SWIMMING POOL DECK OPEN TO SKY 17 M LIFT 17-43/5782-37-

N



## G+29 TYPICAL **FLOOR PLAN**

## 3 BHK Area Statement Ground, First and Typical Floor

Flat No.	Facing	Total Area	GF & 1 <sup>st</sup> Floor Area
Flat 09	East	3830 Sft	3342 Sft
Flat 02, 04	East	2540 Sft	2400 Sft
Flat 01, 18, 20	West	2540 Sft	2400 Sft
Flat 03, 06, 07	East	2040 Sft	1895 Sft
Flat 19	West	2040 Sft	-
Flat 05, 08, 14, 15, 16, 17	East	1765 Sft	1695 Sft
Flat 10, 11, 12	West	1765 Sft	1695 Sft

## 4 BHK Area Statement (Duplex Optional) Option available in Top 2 Floors (28<sup>th</sup>+29<sup>th</sup> Floor)

Flat No.	Facing	GF & 1 <sup>st</sup> Floor Area	Total Area
Flat 02, 04	East	2540 Sft	5080 Sft
Flat 01, 18, 20	West	2540 Sft	5080 Sft
Flat 03, 06, 07	East	2040 Sft	4080 Sft
Flat 19	West	2040 Sft	4080 Sft
Flat 05, 08, 14, 15, 16, 17	East	1765 Sft	3530 Sft
Flat 10, 11, 12	West	1765 Sft	3530 Sft

East-facing 5080 Sft 4 BHK Flat 02, 04 DUPLEX 


L

1

Lower Floor | 2540 Sft.

09 08 07 06 05 (17 (16 (15 (14

N



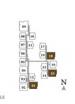


























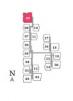
r Floor | 1765 Sft











N

















DUPLEX West-facing 3530 Sft 4 BHK Flat 10, 11, 12









09 08 10 07 11 06 04 03 12 01 18 15 19 14 20 N



















